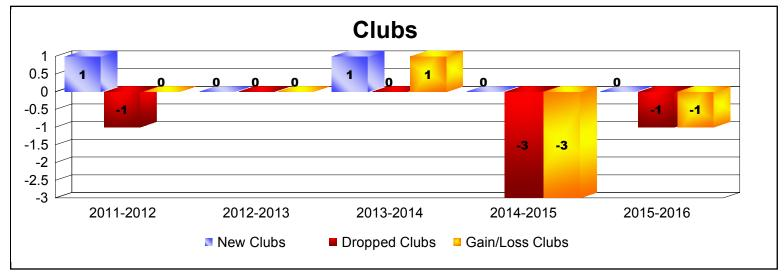
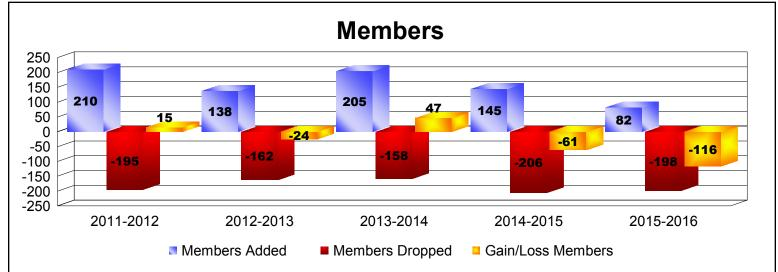
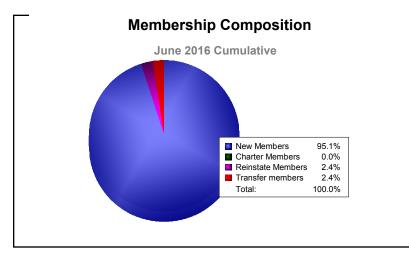
District LD 2

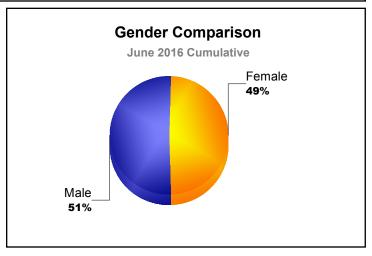
As of June 2016 Cumulative

Year	New Clubs	Dropped Clubs	Gain/ Loss Clubs	New Members	Charter Members	Reinstate Members	Transfer Members	Total Member Added	Total Members Dropped	Gain/ Loss Members
2011-2012	1	-1	0	168	31	6	5	210	-195	15
2012-2013	0	0	0	128	0	6	4	138	-162	-24
2013-2014	1	0	1	165	25	14	1	205	-158	47
2014-2015	0	-3	-3	138	2	3	2	145	-206	-61
2015-2016	0	-1	-1	78	0	2	2	82	-198	-116
Average	0	-1	-1	135	12	6	3	156	-184	-28









MBR0065 Page 1 of 1 9/15/2016 10:42:09AM